

## This is what you need:



Take the coloured paper and cut our a square. Then roll it around the toilet paper roll.



Tuck the overlapping paper in the roll on the on end



and on the other end cut into the paper.




Fold the paper like this and



Now stick Ghosty on the front



put glue on the folded stripes.



and glue the pen holder on the coloured paper.





Well done!